

MINISTRY OF COMMUNICATIONS, WORKS & LABOUR P 0 BOX 344, BRADES, MONTSERRAT, W I

♦ Tel: (664) 491-2521/2522 ♦ Fax: (664) 491-6659 ♦ E-mail: <u>mcw@gov.ms</u>

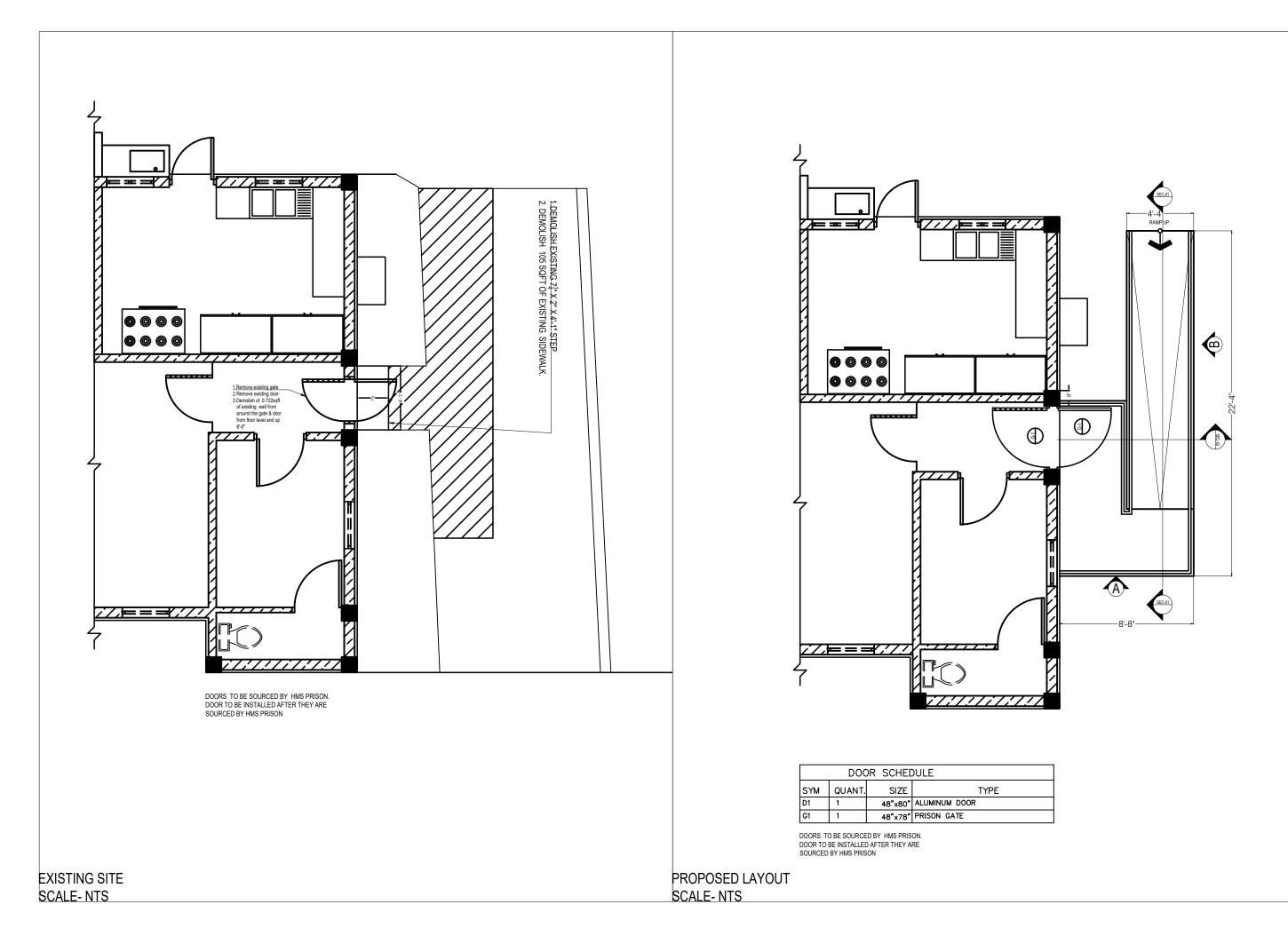
February 17th, 2017

Dear Sir/Madam,

ADDENDUM No. 1 – Change of Drawing

Re: Tender for the Construction of Ramp 1 and Ramp 4 at Her Majesty's Prison

Tenderers are asked to note there has been an update to the Tender drawings associated with the Above mentioned project. All queries and clarification relating to this tender should be sent to Linda Dias, Government Architect PWD at <u>diasla@gov.ms</u> or Venrick Forrester, Quantity Surveyor PWD at <u>forresterv@gov.ms</u>.



PWD

Public Works Department Ministry of Communications # Works

P.O. Box 344 Montserrat West Indies T: (664) 491-6611 F: (664) 491-6659 E: govarch@gov.ms

Revisions

۸	MM/DD/YY	
æ	Date	Description

General Notes

1. This drawing is the exclusive property of the The Ministry of Communications & Works for Montserrat and the reproduction in whole or in part is prohibited without prior written consent.

2. The Contractor is to check and verify all levels datum and dimensions and report any discrepancy or omission to the Architect, prior to construction.

3. Drawings are not to be scaled

4. The Architect is not responsible for dimensions of the site plan unless they are taken directly from a registered boundary survey carried out by a Licensed Land Surveyor.

5. This drawing is to be read in conjunction with Structural, Mechanical, Electrical and/or other consultant's documentation that is applicable to the project.

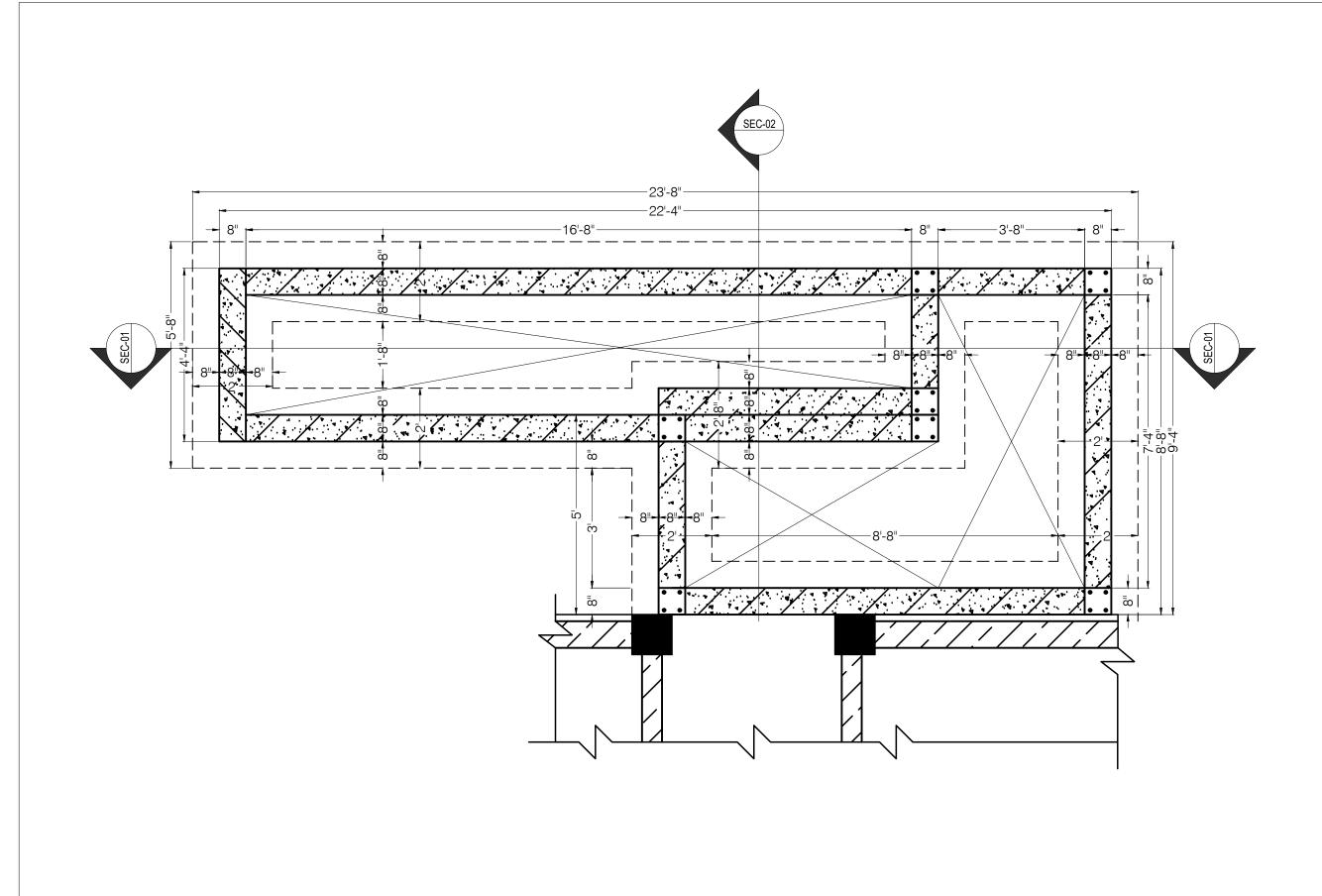
PROJECT

HM PRISON MAINTAINE RAMP-4

DRAWING

SITE LAYOUT/LAYO

PROJECT NO. CW-A-M.0013				
DATE 01/09/2016				
SCALE As Shown	DRAWING NO.			
DRAWN BY MCWL	A-01			
CHECKED BY	REV:			



PWD

Public Works Department Ministry of Communications & Works

P.O. Box 344 Montserrat West Indies T: (664) 491–6611 F: (664) 491–6659 E: govarch@gov.ms

Revisions

	MM/DD/YY	
Æ	Date	Description

General Notes

1. This drawing is the exclusive property of the The Ministry of Communications & Works for Montserrat and the reproduction in whole or in part is prohibited without prior written consent.

 The Contractor is to check and verify all levels datum and limensions and report any liscrepancy or omission to the vchitect, prior to construction.

3. Drawings are not to be scaled

4. The Architect is not responsible for dimensions of the site plan unless they are taken directly from a registered boundary survey carried out by a Licensed Land Surveyor.

5. This drawing is to be read in conjunction with Structural, Mechanical, Electrical and/or other consultant's documentation that is applicable to the project.

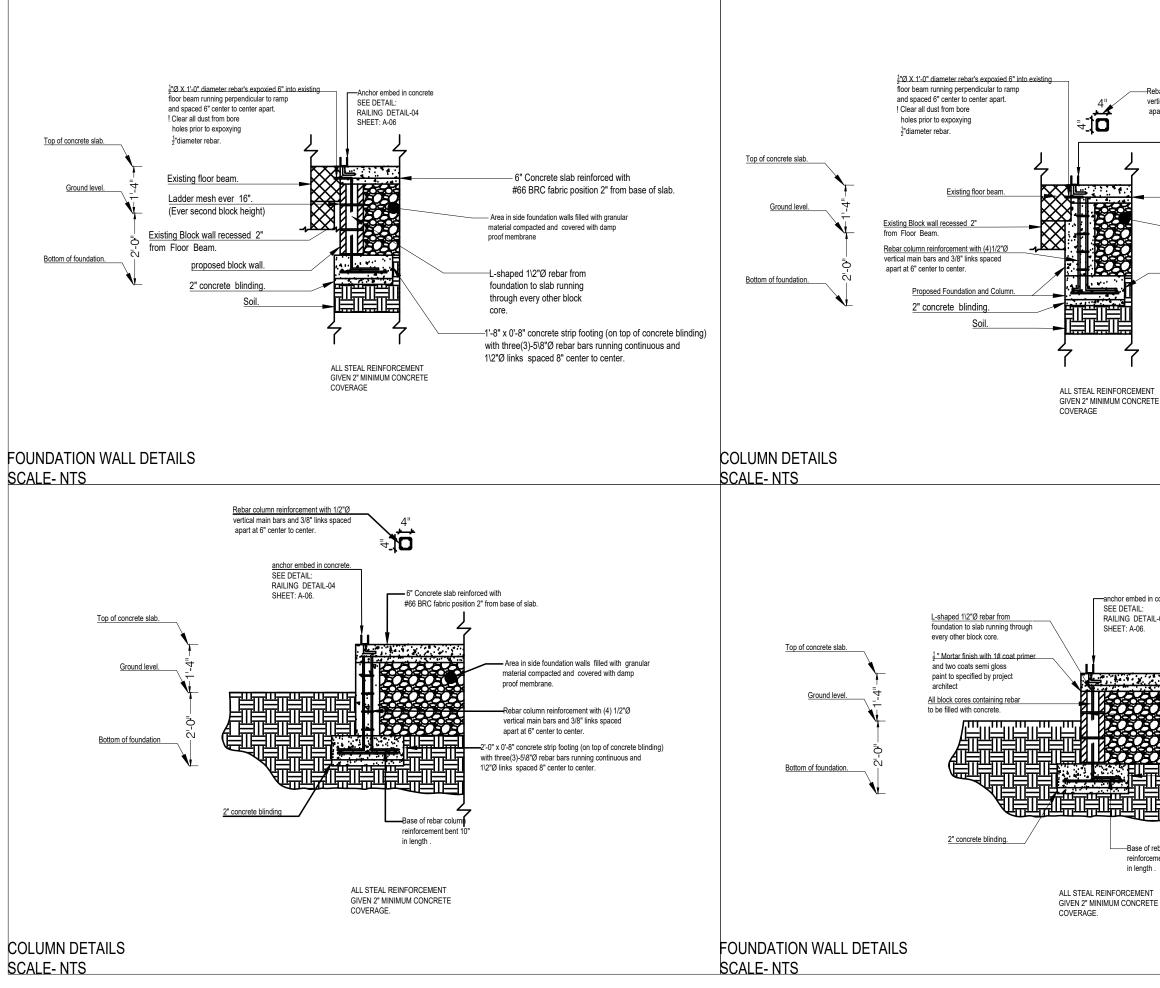
PROJECT

HM PRISON MAINTAINE RAMP-4

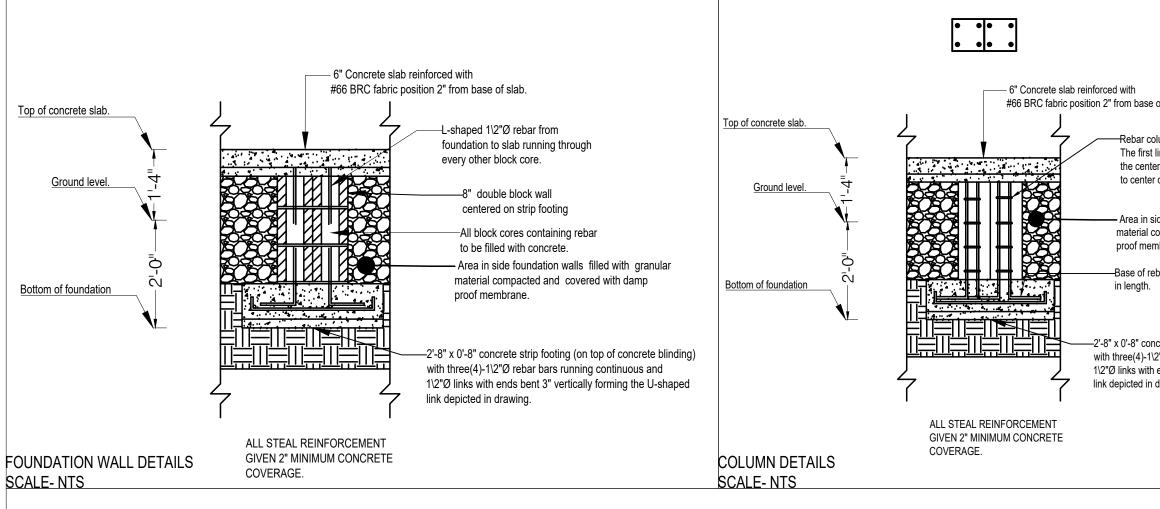
DRAWING

FOUNDATION PLAN, FOUNDATION DETA

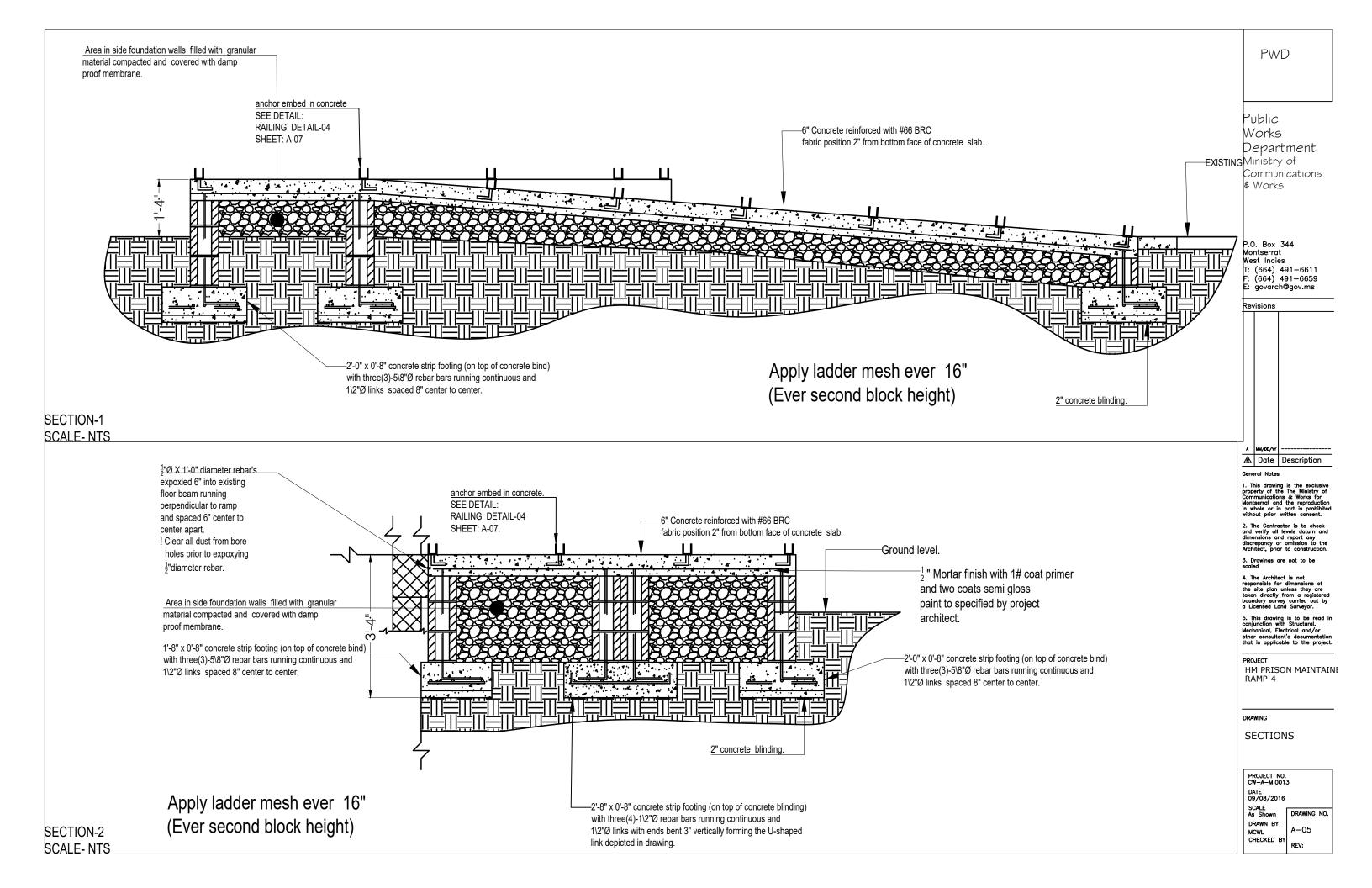
PROJECT NO. CW-A-M.0013				
DATE 09/08/2016				
SCALE As Shown	DRAWING NO.			
DRAWN BY MCWL	A-02			
CHECKED BY	REV:			

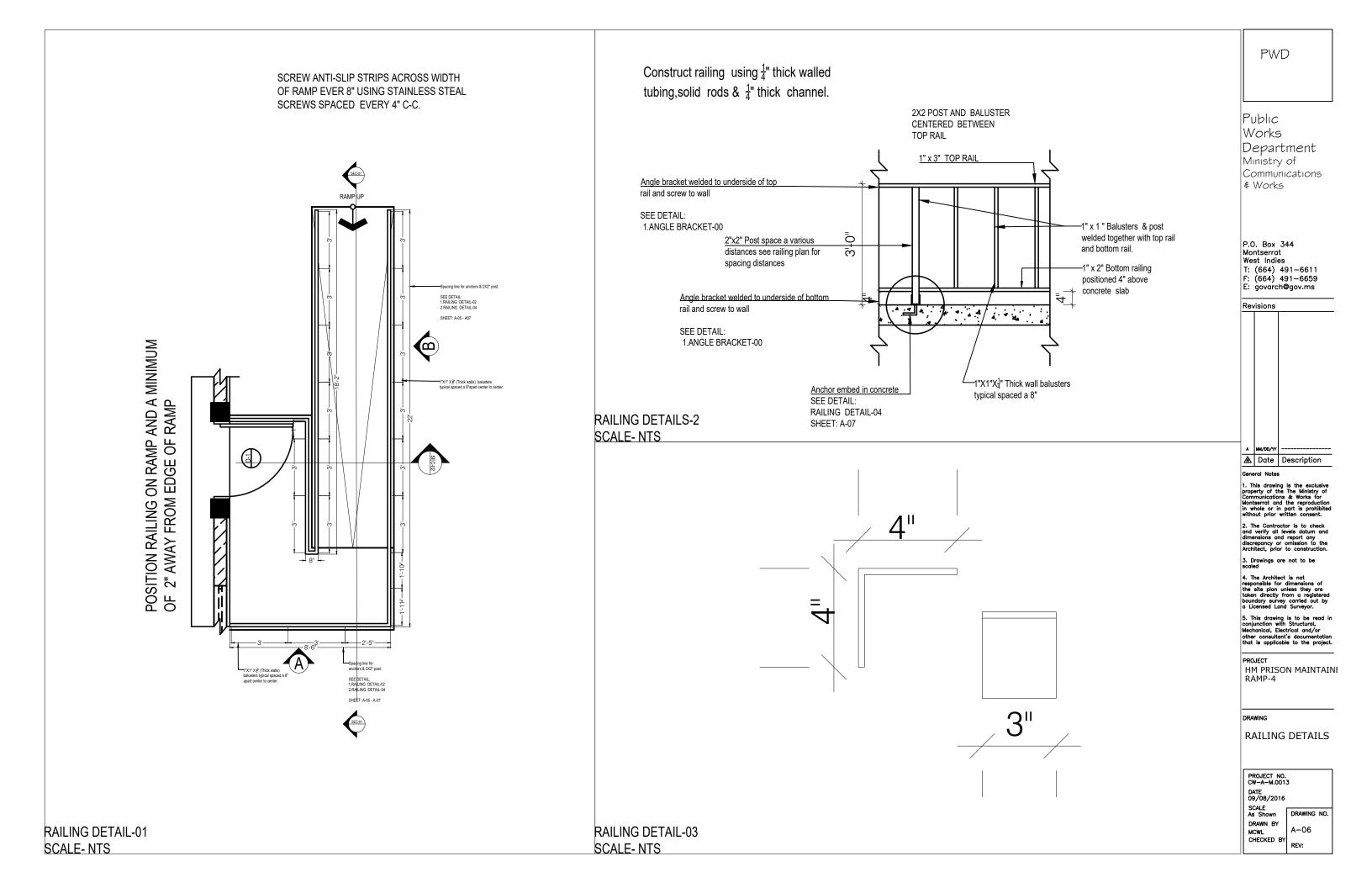


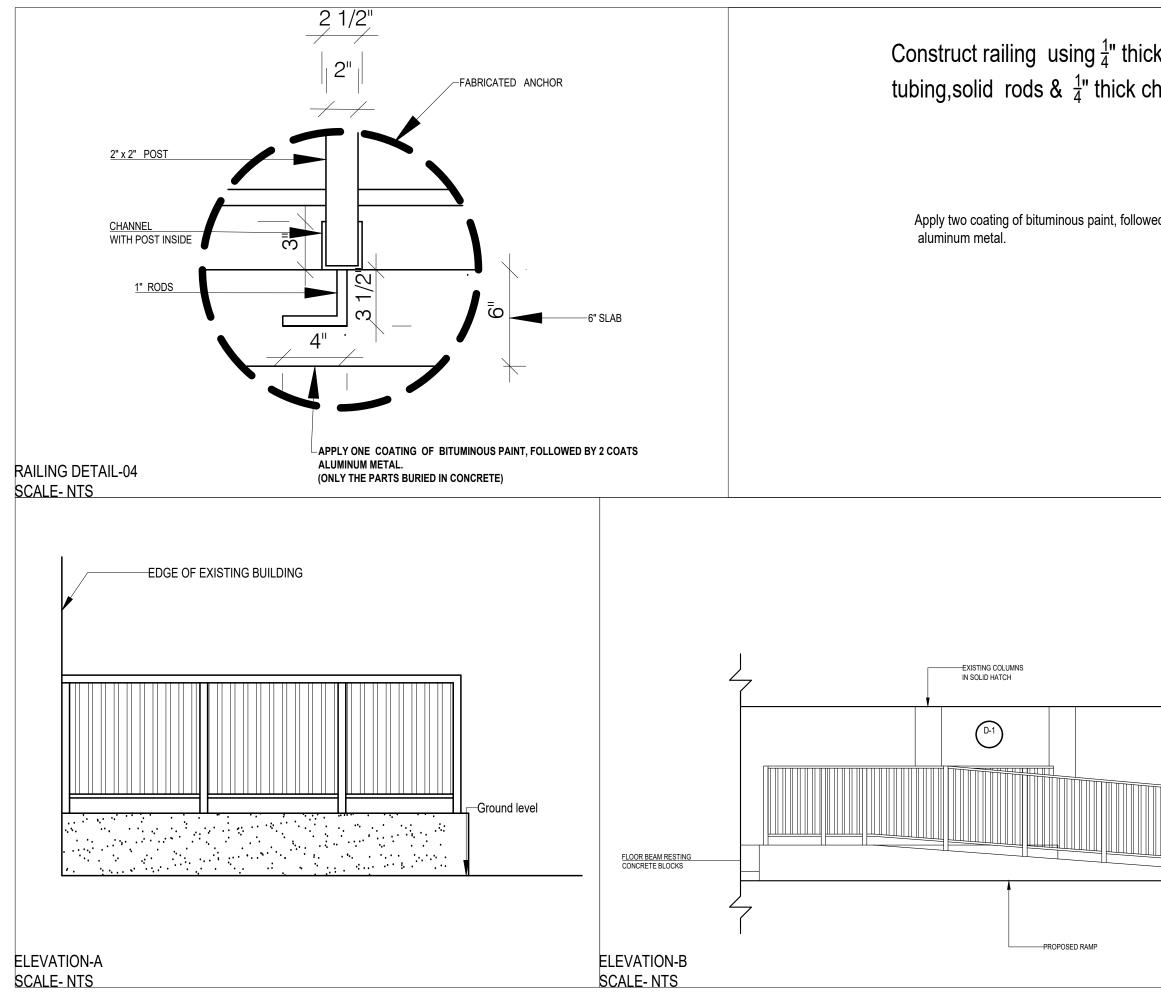
	PWD
ebar column reinforcement with 1/2"Ø ertical main bars and 3/8" links spaced part at 6" center to center. anchor embed in concrete. SEE DETAIL: RAILING DETAIL-04 SHEET: A-06. ————————————————————————————————————	Public Works Department Ministry of Communications # Works
#66 BRC fabric position 2" from base of slab. Area in side foundation walls filled with granular material compacted and covered with damp proof membrane. 	P.O. Box 344 Montserrat West Indies T: (664) 491–6611 F: (664) 491–6659 E: govarch@gov.ms Revisions
T TE	
a concrete. IL-04 #66 BRC fabric position 2" from base of slab. Area in side foundation walls filled with granular material compacted and covered with damp proof membrane Ladder mesh ever 16". (Ever second block height) 2'-0" x 0'-8" concrete strip footing (on top of concrete blinding) with three(3)-5\8"Ø rebar bars running continuous and 1\2"Ø links spaced 8" center to center.	A MM/00/W A Date Description General Notes In This drawing is the exclusive of communications & Works for Montserrot and the reproduction in whole or in part is prohibited without prior written consent. 2. The Contractor is to check and verify all levels datum and dimensions and report any discrepancy or omission to the Architect, prior to construction. 3. Drawings are not to be saciad 4. The Architect is not responsible for dimensions of the saciad unless they are taken directly from a registered boundary survey carried out by a Licensed Land Surveyor. 5. This drawing is to be read in conjunction with Structural, Mechanical, Electrical and/or other consultant's documentation that is applicable to the project. PROJECT HM PRISON MAINTAINI RAMP-4 PROJECT NO,
r FE	PROJECT NO. CW-A-M.0013 DATE 09/08/2016 SCALE As Shown DRAWING NO. DRAWING NO. DRAWING NO. CHECKED BY REV:



	PWD
of slab. olumn reinforced with (4) 5/8" vertical main bars and 3/8" links. link is spaced at 7" from base of rebar reinforcement footing to er of first link.Every other link here after is spaced at 6" apart, center of links.	Public Works Department Ministry of Communications & Works
ide foundation walls filled with granular compacted and covered with damp nbrane. bar column reinforcement bent 8"	P.O. Box 344 Montserrat West Indies T: (664) 491–6611 F: (664) 491–6659 E: govarch@gov.ms
crete strip footing (on top of concrete blinding) 2"Ø rebar bars running continuous and ends bent 3" vertically forming the U-shaped drawing.	Revisions
	▲ ₩µ/№/Υ ▲ Date Description General Notes 1. This drawing is the exclusive property of the The Ministry of Communications & Works for Monteerrat and the reproduction in whole or in part is prohibited without prior written consent. 2. The Contractor is to check and verify all levels datum and dimensions and report any discrepancy or omission to the Architect, prior to construction. 3. Drawings are not to be scaled 4. The Architect is not responsible for dimensions of the site plan unless they are taken directly from a registered boundary survey carried out by a Licensed Land Surveyor. 5. This drawing is to be read in conjunction with Structural, Mechanical, Electrical and/or other consultant's documentation that is applicable to the project. PROJECT HM PRISON MAINTAINER RAMP-4
	DRAWING FOUNDATION DETA PROJECT NO. CW-A-M.0013 DATE 09/08/2016 SCALE As Shown DRAWN BY MCWL CHECKED BY REV:







k walled hannel.	PWD Public Works Department Ministry of
ed by 2 coats of	Ministry of Communications \$ Works
	P.O. Box 344 Montserrat West Indies T: (664) 491–6611 F: (664) 491–6659 E: govarch@gov.ms Revisions
	A MM/DD/TY
	A Date Description General Notes 1. This drawing is the exclusive property of the The Ministry of Communications & Works for Montserrat and the reproduction in whole or in part is prohibited without prior written consent. 2. The Contractor is to check and verify all levels datum and dimensions and report any discrepancy or omission to the Architect, prior to construction.
	Architect, prior to construction. 3. Drawings are not to be scaled 4. The Architect is not responsible for dimensions of the site plan unless they are taken directly from a registered boundary survey carried out by a Licensed Land Surveyor. 5. This drawing is to be read in conjunction with Structural,
EXISTING BUILDING	Mechanical, Electrical and/or other consultant's documentation that is applicable to the project. PROJECT HM PRISON MAINTAINI RAMP-4
	DRAWING RAILING DETAILS ELEVATIONS
4	PROJECT NO. CW-A-M.0013 DATE SCALE As shown DRAWING NO. DRAWING NO. DRAWING NO. CHECKED BY REV: